



Year-end Report 2018

Jonas Wiström

8 February 2019

Proposed dividend and full year earnings

- Proposed dividend SEK 0,50 per share (2.00)
 - Ratos maintains good financial position
- Profit in portfolio companies, 604 MSEK (679)2018*
 - HENT, Plantasjen and Diab negative impact
 - Positive momentum in majority of companies
- Profit/loss before tax -69 MSEK (658)
 - Exit gains 62 MSEK (596)
 - Impairments -600 MSEK (-550)
- Net cash position in Ratos AB, 1.7 bn SEK (2.2)
 - Group Net debt / EBITDA 3.4x







^{*} Ratos share

Portfolio EBITA affected by write downs and non-recurring costs in the fourth quarter

- Negative EBITA-development, from 36 MSEK to -87 MSEK
 - Write-downs in HENT
 - Restructuring measures in Diab
 - Weaker earnings in Plantasjen
- Positive development in Aibel, airteam,
 Bisnode and HL Display
 - Completed restructuring and value-creating initiatives in growing market segments
- Positive sales development, +11%
- Operating cashflow, 303 MSEK (751)









Fourth quarter – Major EBITA factors in the portfolio

Diab

- EBITA -78 MSEK (-32)
- Restructuring costs of -78 MSEK
- Adjusted EBITA 0 MSEK (-32)
- Continued improvement in the wind power segment

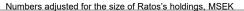
HENT

- EBITA -80 MSEK (51)
- Project write downs of approximately -115
 MSEK
- Tender and project execution process amended
- Plantasjen
 - EBITA -164 MSEK (-112)
 - Negative effects from waste and unprofitable customer contracts









Performance in the companies

Fourth quarter 2018, MSEK, adjusted for the size of Ratos's holdings


EBITA, company portfolio						
	2018 Q4	2017 Q4	Change ¹			
Aibel	66	16	303%			
airteam	24	19	25%			
Bisnode	131	100	32%			
Diab	-78	-32	neg			
HENT	-80	51	neg			
HL Display	21	-1	pos			
Kvdbil	5	5	0%			
LEDil	11	10	10%			
Oase Outdoors	-17	-16	11%			
Plantasjen	-164	-112	neg			
Speed Group	-14	0	neg			
TFS	7	-6	pos			
Total	-87	36	neg			

¹⁾ Comparison with corresponding period last year and for comparable companies.

Important events in the fourth quarter

- HENT
 - Major contract win, order value approximately NOK 1 billion
- Speed Group
 - Divestment of Speed Production
- TFS (Jan 2019)
 - Acquisition of the remaining shares (40%)
- Swedish expansion of airteam continues (Jan 2019)







Measures taken and focus going forward

- Continued focus on existing company portfolio
 - Stability, profitability and growth
- CEO changes in
 - Kvdbil, Speed Group, Plantasjen and Diab
- New chairmen have been appointed in three companies
- A decentralised line-organisation in several companies, including TFS
- Reviewed our organisation in Ratos AB
 - Shift of expertise and more efficient organisation
 - Lowered central costs to -117 MSEK (-153)
 - New organisation from March 1, 2019









New organisation from March 1st

Defined Business areas

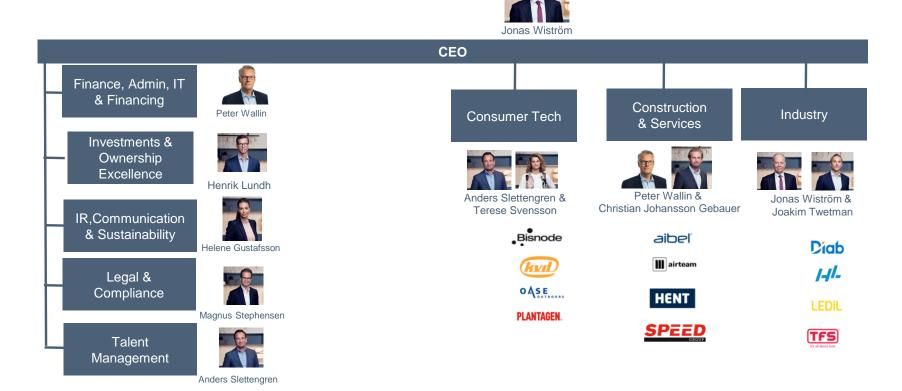
Construction	Business Services	Consumer / Retail	Healthcare / Life science	Industrials	Technology / Media / Telecom
HENT illiairteam aibel	SPEED GEORGE TFS Tradeotrad Bisnode	PLANTAGEN.	TFS 1 of disease tree	Diab aibel	.Bisnode

Business Areas



Net sales (MSEK), 2018	7,429	9,974	3,762
EBITA (MSEK), 2018	441	349	15

New organisation from March 1st



Summary Fourth Quarter 2018

- Proposed dividend SEK 0.50 per share (2.00)
- Write downs and restructuring costs in portfolio affected fourth quarter earnings
- Positive momentum in majority of portfolio
- New organisation from March 1, 2019







Q&A